





AVAILABLE IN LIBREVIEW[†]

AGP REPORT WITH TIME IN RANGE

Now You Know







The FreeStyle Libre 2 flash glucose monitoring system is indicated for measuring interstitial fluid glucose levels in people aged 4 years and older with diabetes mellitus. The FreeStyle Libre flash glucose monitoring system is indicated for measuring interstitial fluid glucose levels in adults aged 18 years and older with diabetes mellitus. Always area and no flow the label/finient.

The FreeStyle Libre 2 app is only compatible with certain mobile devices and operating systems. Please check the website for more information about device compatibility before using the app.

AGP, ambulatory glucose profile.

* Based on the number of users worldwide for the FreeStyle Libre systems compared to the number of users for other leading personal use sensor-based glucose monitoring systems.

† The LibreView website is only compatible with certain operating systems and browsers. Please check www.LibreView.com for additional information

1. Data on file. Abbott Diabetes Care, Inc.

Look beyond A1C for the real story behind your patients' glucose results





Time In Range helps you to quickly assess patients' glucose and contextualise A1C by showing the percentage of readings and time per day in and out of range



A1C has limitations. A1C reflects average glucose over the last 2-3 months; it does not show glycemic excursions of hyper- and hypoglycemia¹



Ambulatory Glucose Profiles reveal glucose trends and patterns at a glance and help identify when patients are out of target range²

EVERY 10% INCREASE IN TIME IN RANGE IS ASSOCIATED WITH A 0.8% DECREASE IN A1C3

A single page comprehensive report that displays all the key metrics referred to in the International Consensus on Time in Range guidelines.¹



The AGP report shows:

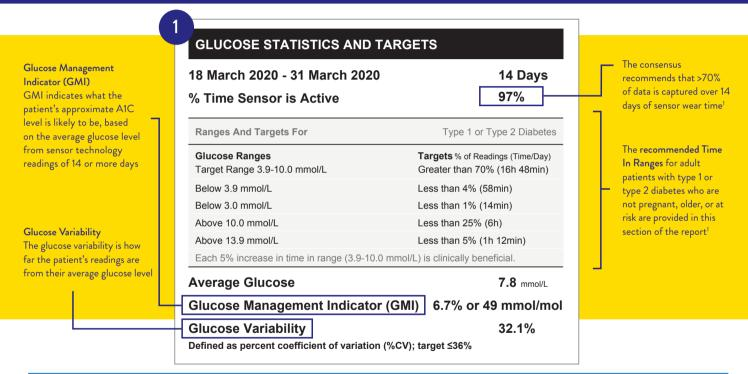


^{*} The LibreView website is only compatible with certain operating systems and browsers. Please check www.LibreView.com for additional information.

1. Battelino, T. Diobetes Care (2019): https://doi.org/10.2337/dci19-0028.

See Time In Range guidelines and an overview of patient glucose data



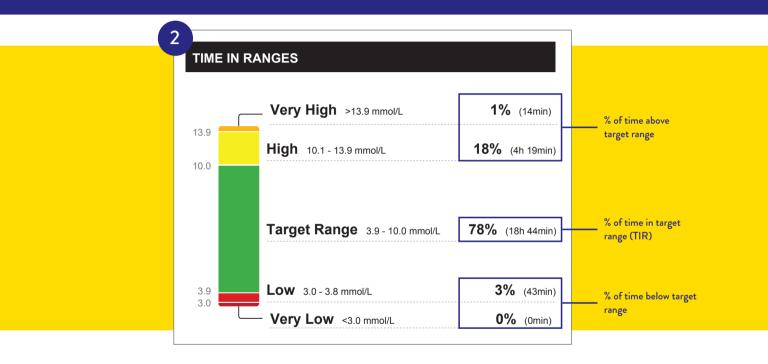


FOR AGE <25 YEARS, IF AIC IS 7.5%, TIME IN RANGE TARGET IS 60%. FOR OLDER/HIGH RISK: >50% OF TIME/DAY IN TARGET RANGE (3.9-10.0 MMOL/L) AND <1% IN TIME BELOW RANGE (3.9 MMOL/L).

FOR TID PREGNANCY: >70% OF TIME/DAY IN TARGET RANGE (3.8-7.8 MMOL/L).

Quickly assess your patients' Time In Ranges

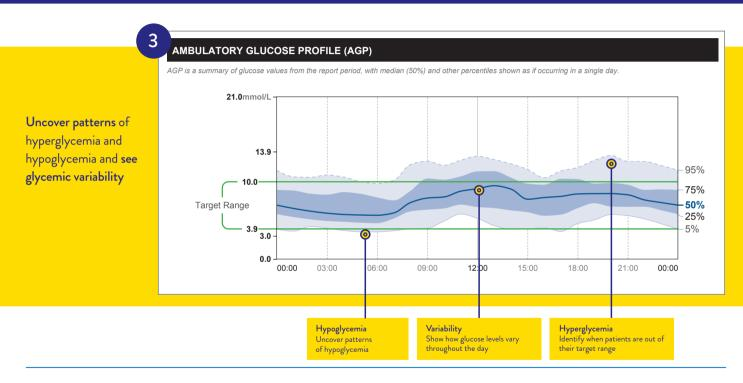




THE PRIMARY GOAL FOR EFFECTIVE AND SAFE GLUCOSE CONTROL IS TO INCREASE TIME IN RANGE WHILE REDUCING TIME BELOW RANGE¹

The AGP makes it easy to identify trends and patterns at a glance

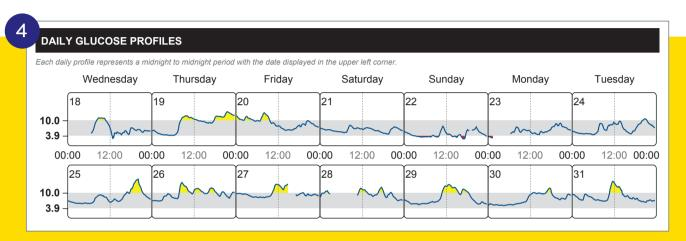




AGP WHEN USED WITH TIME IN RANGE CAN REVEAL WHEN PATIENTS ARE OUT OF THEIR RANGE

Identify specific times of deviation with the Daily Glucose Profiles





A way for you and your patients to see specific daily glucose activity, which could help identify causes for deviations from Time In Range

USE THESE DAILY GLUCOSE VALUES PROFILES TO HELP GUIDE YOUR PATIENTS
THROUGH A CLINICAL AND ENGAGING DIALOGUE











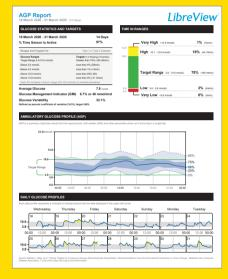












Make more informed diabetes management decisions* with the AGP report

- Time In Range allows you to quickly assess your patients' time spent above, within, and below target range
- · AGP graph helps you see when the patient is out of range
- · Identify glucose trends and patterns at a glance

Now You Know

HELP YOUR PATIENTS INCREASE THEIR TIME IN RANGE PRESCRIBE THE FREESTYLE LIBRE FAMILY OF PRODUCTS



For illustrative purposes only. Not actual patient data.

^{*} Treatment decisions should not be based on real-time sensor glucose readings alone but instead should consider all the information on the results screen.
† The LibreView website is only compatible with certain operating systems and browsers. Please check www.LibreView.com for additional information.
© 2023 Abbott. The sensor housing, FreeStyle, Libre, and related brand marks are marks of Abbott.
ADC-73104 v1.0